


Influence Collection - Teacher's Desks



| Products Shown In Room A | Model # |
|------------------------------------|-------------------|
| Jackson Teacher's Desk | TD2020-AC |
| Tomah Workstation | CLW6092-326136-AC |
| Reflection Workstation | CLW6254-630036-AC |
| Dual Ended Tote Storage - 32 Totes | SSC0972-0AC |
| Transporter Storage | SS5000-4872-5AC |

Products Shown In Room B Model # Appleton Teacher's Desk w/ ELS Leg TD6374-31ELS-AC ELO® Connect 6 XL Desk ELS7218-ADJ Book Nook Single Sided Bookcase LRS1150-304812-AL **Custom Classroom Cubbies** Call Estimating



| Products Shown In Room C | Model # | Products Shown In Room D | Model # |
|---|-----------------|---|-------------------|
| Universal Appleton Teacher's Desk w/ ELS legs | TD6374-01ELS-AC | Universal Appleton Teacher's Desk w/ ELS leg | TD6071-95ELS-AC |
| ELO® Connect 4 Desk | ELS7400-ADJ | ELO® Circlet Table | ELS7803-ADJ |
| Transporter Storage | SS5020-4872-5AC | Book Nook Double Sided Curved Bookcase | LCD1170-414824-AC |
| Transporter Storage | SS5000-4872-5AC | Book Nook Single Sided Bookcase | LRS1235-488412-AL |
| REplay® Door and Drawer Base Cabinet | CRB2400-363623 | Book Nook Bench | LBN1120-481824-AL |
| | | Elevate Plymouth II Desk used as Teacher's Lectern | PNH7366-ADJ |



Mfg Influence Collection - Teacher's Desks

Universal Appleton Teacher's Desk





Universal option not available on Appleton **Teacher's Desks with Doors**

CHOOSE BETWEEN UNET (SHOWN ON LEFT) OR ELS (SHOWN ON RIGHT) LEGS

Appleton Teacher's Desk Overview

Fully doweled 0.75" sides, back, bottom and sub-top/sub-bottom, matching 3mm PVC edge banding

Laminate Top: 1.25" HPL work surface with phenolic backer, 3mm PVC edge banding

0.75" matching front w/3mm PVC edge banding, 4" satin nickel pulls, standard full extension side mount steel ball bearing glides, gang lock

0.75" double sided matching 3mm PVC edge banding, 4" nickel satin pulls, 6-point adjustable concealed hinge (European hinge), integrated lock

ELS Leg: 2" straight round, 14-gauge steel tube with a 10-gauge mounting plate and a 1.75" x 14-gauge insert, smooth silver finish is standard, dual wheel soft tread locking casters

1.5" square, 14-gauge steel tube with a 10-gauge mounting plate and a 1.25" x 14-gauge insert, smooth silver finish is standard, dual wheel soft tread locking casters **UNET Leg:**

Double sided, matching 3mm PVC edge banding on front edge (fixed are fully doweled, adjustable have 4 double-pin shelf clips)

Integrated, 1" caster base, matching 3mm PVC edge banding, dual wheel casters (2 locking, 2 non-locking, casters installed onsite by others)

Choice of standard colors (check availability of non-standard colors, minimum orders may apply)


3" tote trays included with specific units, translucent totes are standard

Jackson Teacher Desk Options




Classic: Select 1 HPL top color Select 1 TFL casebody color Premium*: Select 1 HPL top color
Select 1 HPL casebody color

Standard TFL Colors Matching edge banding standard. Complimentary available upon request.



Standard HPL Colors See 'WB Finishes' section for available edge banding colors.







*Standard options available without additional fees. Quantities, sizes, and lead times vary. Contact customer service for lead time.